

# **Door Thickness Specifications**

# Standard Door Thickness:1 1/4" - 2"

**Standard Components:** 

- Inside Passage Half Spindle
- 1" Wood Screws
- Threaded Tubes & Machine Screws Supplied upon request for Hollow-Core Doors
- Full-Lip Strike Plate

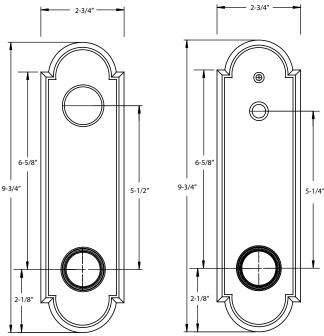
# Extended Door Thickness: 1 3/4" - 2 1/4"

**Extended Components:** 

- Long Inside Passage Half Spindle
- 1"Wood Screws
- Threaded Tubes & Machine Screws Supplied upon request for Hollow-Core Doors
- 2 1/2" Deadbolt Mounting Screws
- Extended Full-Lip Strike Plate







# **Door Thickness Specifications**

## Standard Door Thickness:1 1/4 - 1 3/4"

Standard Components:

- Single Cylinder Tailpiece
- Inside Passage Half Spindle
- 1" Wood Screws
- Threaded Tubes & Machine Screws
  Supplied upon request for Hollow-Core Doors
- 2 1/4" Deadbolt Mounting Screws
- Full-Lip Strike Plate
- Deadbolt Strike Plate

## Extended Door Thickness: 1 3/4" - 2 1/4"

Extended Components:

- Long Single Cylinder Tailpiece
- Long Inside Passage Half Spindle
- 1" Wood Screws
- Threaded Tubes & Machine Screws
  Supplied upon request for Hollow-Core Doors
- 2 1/2" Deadbolt Mounting Screws
- Extended Full-Lip Strike Plate
- Deadbolt Strike Plate

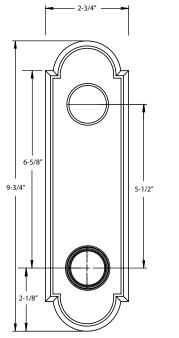
#### Extended Door Thickness: 2 1/4" - 2 3/4"

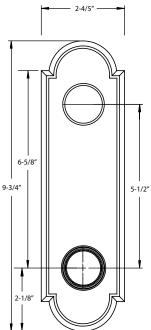
**Extended Components:** 

- Extra Long Single Cylinder Tailpiece
- Extra Long Inside Passage Half Spindle
- 1"Wood Screws
- Threaded Tubes & Machine Screws
  Supplied upon request for Hollow-Core Doors
- 3" & 3 1/2" Deadbolt Mounting Screws
- Extended Full-Lip Strike Plate
- Deadbolt Strike Plate









# **Door Thickness Specifications**

# Standard Door Thickness: 1 % - 1 ¾"

## Standard Components:

- Double Cylinder Tailpiece
- Inside Passage Half Spindle
- 1" Wood Screws
- Threaded Tubes & Machine Screws
  Supplied upon request for Hollow-Core Doors
- 3" Deadbolt Mounting Screws
- Full-Lip Strike Plate
- Deadbolt Strike Plate

# Extended Door Thickness: 1 3/4" - 2 1/2"

# Extended Components:

- Long Double Cylinder Tailpiece
- Long Inside Passage Half Spindle
- 1" Wood Screws
- Threaded Tubes & Machine Screws
  Supplied upon request for Hollow-Core Doors
- 3 1/2" Deadbolt Mounting Screws
- Extended Full-Lip Strike Plate
- Deadbolt Strike Plate